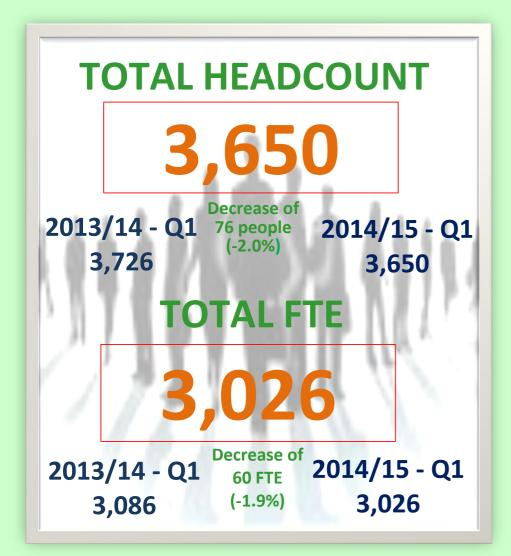
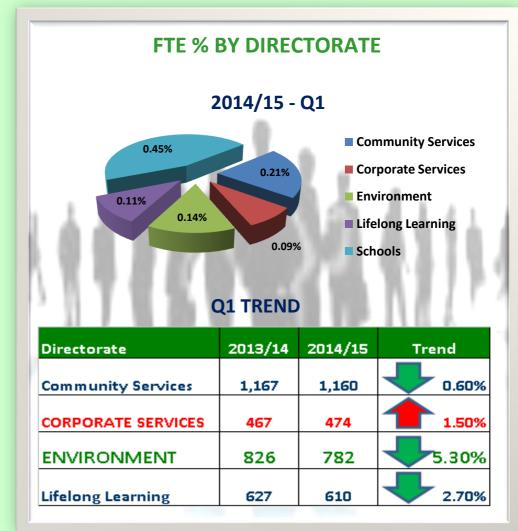
CORPORATE DASHBOARD REPORTS (NON SCHOOLS) 2014/15 - QUARTER 1 (APRIL - JUNE)



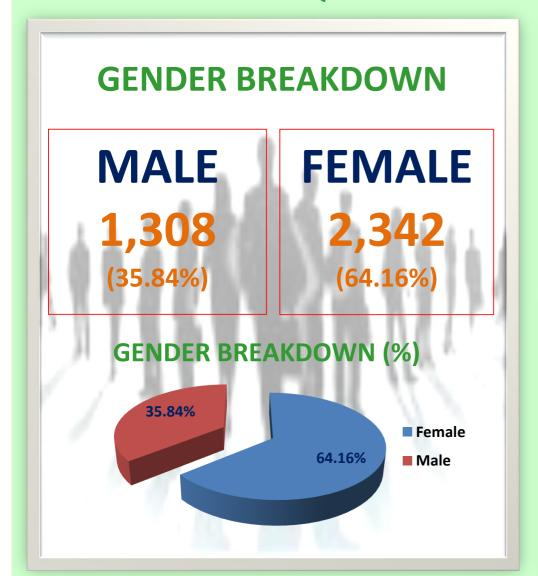
HEADCOUNT AND FULL TIME EQUIVALENT (FTE) - NON SCHOOLS

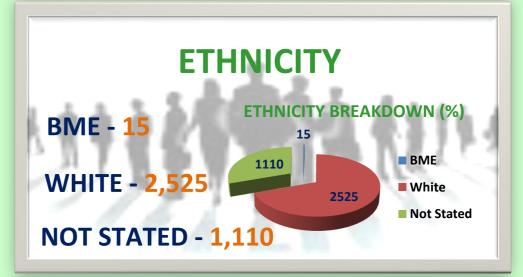


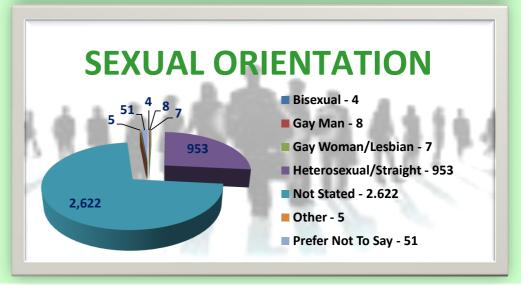




EQUALITY AND DIVERSITY - NON-SCHOOLS



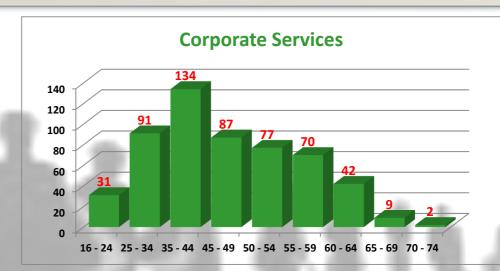


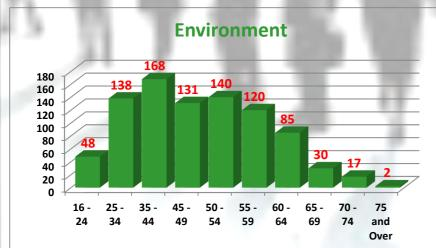


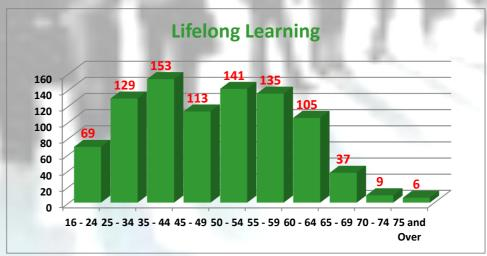


AGE PROFILE - NON-SCHOOLS











TURNOVER AND STABILITY - NON-SCHOOLS

LEAVERS

131

TURNOVER %

3.56%

2013/14 - Q1 Increase 2014/15 - Q1 1.45% of +2.11% 3.56%

TOP 3 REASONS

- 1. REDUNDANCY
- 2. PERSONAL REASONS/CAREER DEVELOPMENT
- 3. RETIREMENT

REDUNDANCY BREAKDOWN

VOLUNTARY

COMPULSORY

62

4



ATTENDANCE - NON-SCHOOLS



2.50

2013/14 - Q1

2.52

Decrease of 0.02

2014/15 - Q1

ANNUAL TARGET

2.50 ANNUAL FORECAST

9.60

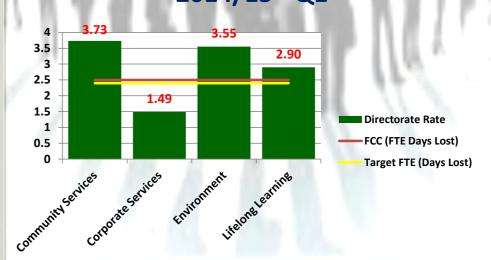
10.04

TOP 4 REASONS

- 1. STRESS, DEPRESSION: MENTAL HEALTH
- 2. MUSCULOSKELETAL
- 3. STOMACH, LIVER: VOMITING
- 4. INFECTIONS

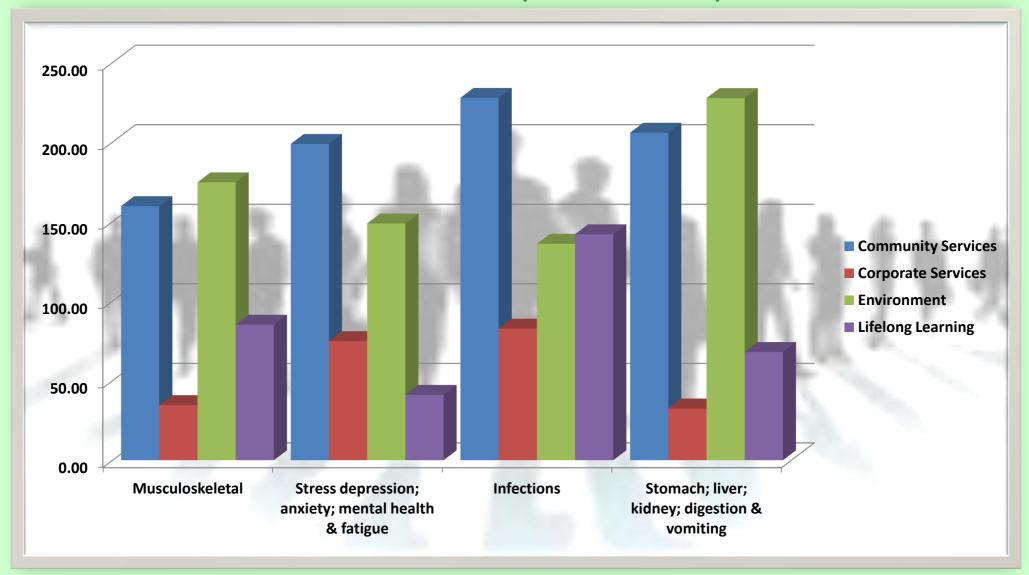
FTE DAYS LOST BY DIRECTORATE

2014/15 - Q1



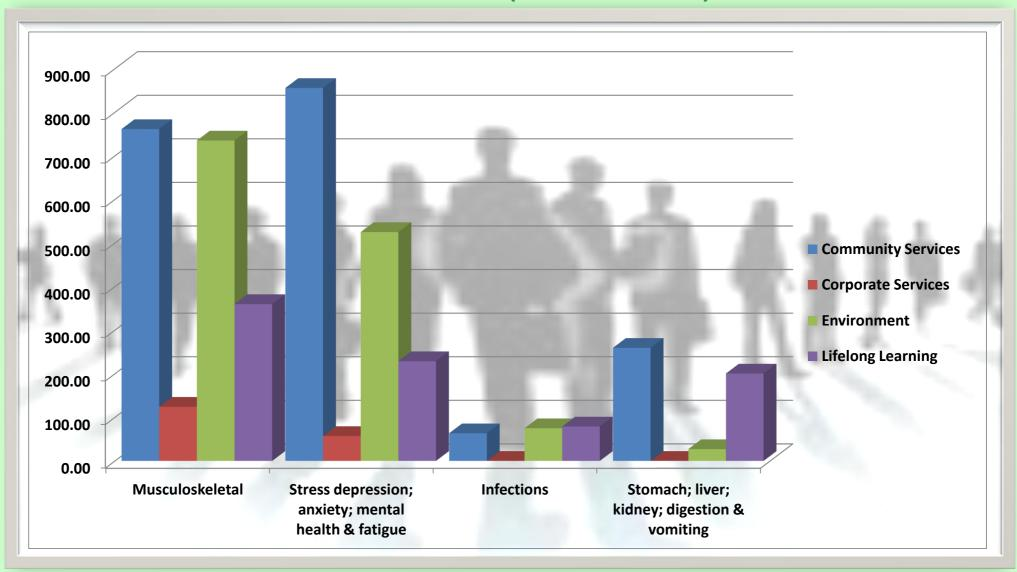


SHORT TERM ABSENCE DAYS LOST (TOP 4 REASONS) - NON-SCHOOLS





LONG TERM ABSENCE DAYS LOST (TOP 4 REASONS) - NON-SCHOOLS

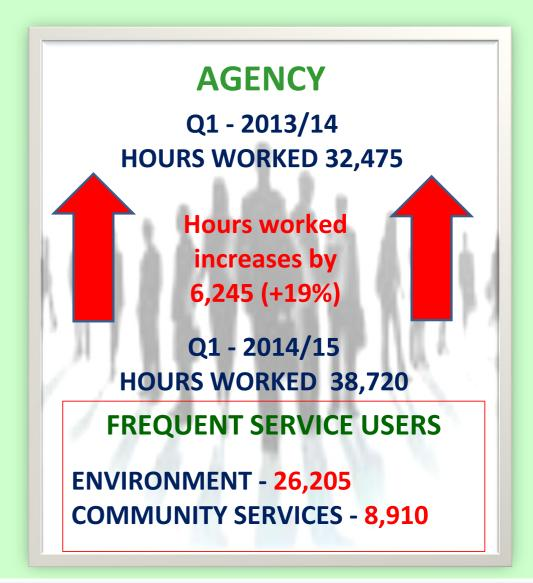




MANAGING RESOURCES

RECRUITMENT / REDEPLOYMENT

DATA TO BE
PROVIDED IN
FUTURE REPORTS





WORKFORCE DEVELOPMENT AND PERFORMANCE

DEVELOPMENT PROGRAMMES

Employees on Development Programmes



DATA TO BE PROVIDED IN FUTURE REPORTS

PERFORMANCE APPRAISALS

Flintshire County Council



